

JZX878 RF Data Radio User's Manual



DVER 2.0

SHENZHEN JZC TELECOM TECHNOLOGY CO., LTD

TEL:+86-755-86714296-805 Mobile:+86-13692285161

FAX: +86-755-22676585 Website: http://www.rfmodules.net/

Email:business@jzxtx.com P.O.: 518040

Skype:jizhuo_002

Address:NO.308-310 ,B BLD, Xanadu Creative Park,Ping Shan 1 Road,Taoyuan

Street, Nanshan District, Shenzhen China

Before using the product, please carefully read the user's manual. Any question in technical, you can contact us. Tel: +86-755-81353151, 83563518.



About JZX878

JZX878, the Middle power wireless Radio, is used as the wireless data transmission and power consumption and good stability and reliability,

It has the function of bi-directional data sign transmission, test and control. It is used for Wireless meter reading, such as water meter, electric meter and gas meter, parking meter, intellective card, electronic weighing apparatus, meter for checking on work attendance, queue wireless meter, building control, shipping company control, alarm system, intelligent equipment, Automatic data collecting system; Industrial remote control and remote test building automation, safety and security, powerhouse equipment wireless monitor, entrance control system, etc.

JZX878 Feature

1. Power and receiving sensitivity

Transmission power: 5W/10W, high receiving sensitivity: -123dbm.

2. Low consumption

RX current: < 45mA, TX current: 1.5A.

3. Modulation mode and Frequency

Modulation mode: GFSK, Frequency: 433MHz.

4. High anti-interference and low BER (Bit error Rate)

Based on the GFSK modulation mode, it adopts the efficient communication protocol. The actual bit error rate of $10^{-5} \sim 10^{-6}$ can be achieved when channel bit error rate is 10^{-2} .

5. Long transmission distance

when the antenna is higher than 8m, Within the range of visibility, the reliable transmission distance is (BER=10-3/1200bps) > 20KM, (BER=10-3/9600bps) > 10KM.

6. Transparent data transmission

Transparent data interface is offered to suit any standard or nonstandard user protocol. Any false data generated in the air can be filtrated automatically (What has been received is exactly what has been transmitted). The charge time for receiving and sending <10ms.

7. Multi-channel and speed

The standard JZX878 configuration provides 16 channels to meet the multiple communication combination modes of the users. It has baud rate to be chosen such as 1200bps, 2400bps, 4800bps, 9600bps, 19200bps, 38400bps. The wireless transmission rate is direct ratio with baud rate of interface to meet user's equipment requirement.

8. High speed wireless communication and large data buffer

When the speed rate in the air is quicker than interface's, allowing to transmit unlimited length data at one time, when the speed rate is slower or equal the interface's, allowing the transmission of 255 Bytes long data frames at one time for more flexible programming by users.

9. Intelligent data control and the user doesn't need to prepare excessive programs

Even for semi duplex communication, the user doesn't need to prepare excessive programs, only

TEL: 0755-86714296



receiving/transmitting the data from the interface. JZX878 will automatically complete the other operations, such as transmission/receiving conversion in the air, control, etc.

10. High reliability, small and light

Single chip radio- frequency integrated circuit and single chip MCU are used for lessened peripheral circuits, high reliability, and low failure rate.

11. Watchdog monitor

Watchdog monitors the inner function, so that change the traditional product structure and improve the product reliability.

Main Parameters

1. Integration Parameters

Frequency range: 433MHZ Channel interval: 25 KHz

Frequency stabilization: +2.5PPM

Modulation mode: GFSK

RF Baud Rate: 1200/2400/4800/9600/19200/38400bps

Channel amount: 16 Antenna impedance: 50Ω Temperature: $-20 \sim 85^{\circ}$ C

Working humidity: 10%~90% relative humidity without condensation

Weight: 200g

Size: 109mm*79mm*30mm (not include antenna and Data interface)

2. RX parameters:

Receive sensitivity: -123dbm Next channel Power: ≥65dB Modulate frequency: ≤±5.0KHz

3. TX parameters

RF Power: 5W/10W

Neighbor channel Power: ≥65dB

Change time for receiving and sending: <10ms

4. RS-232/RS485 interface

Baud rate: 1200/2400/4800/9600/19200/38400bps

Data format: 8N1

5. Power supply

9-15V DC, Standard: 12V

6. Power consumption

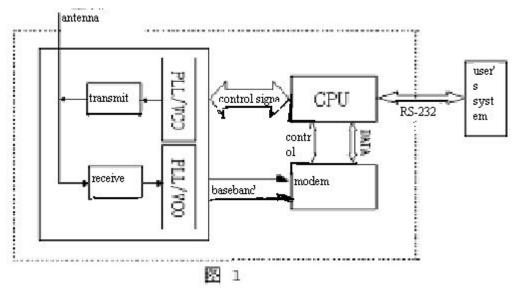
RX current: ≤45mA TX current: ≤1.5A

TEL: 0755-86714296

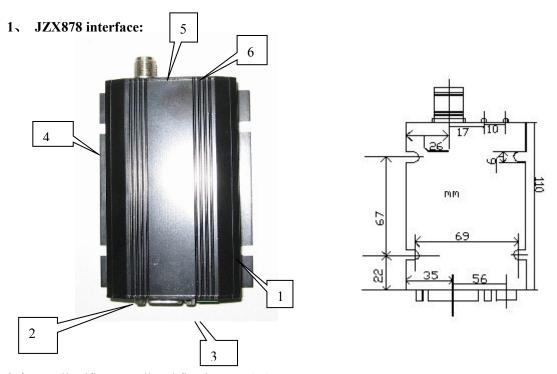


JZX878

JZX878 consists of transmitter, receiver, base band, Modem, CPU、RS-232 as follows:



Interface:




- (1) Install orifice: Install and fixation JZX878.
- (2) User interface: DB9 male Plug;
- (3) Power Plug: 2nd pin, right pin is anode, the left pin is cathode;
- (4) Antenna interface: N type TNC tie-in, female core , screw thread outside, impedance is $50\,\Omega$.
- (5) TX/RX indicator light: Red light blink when TX, Green light blink when RX.
- (6) Power indicator light: Green blink.

-3-

TEL: 0755-86714296



2, JZX878 Interface define:



1) User interface:

JZX878 have one interface of TTL/RS232/RS485, user can choose one

Item no	PIN	Description	User terminal	Remarks
1	Null			
2	TXD/A	Serial data transmitting end	RXD/ A (RS-485)	
3	RXD/B	Serial data receiving end	TXD/ B (RS-485)	
5	GND	Ground	DGND/AGND	
4,6,7,8,9	Null			

Item no	PIN	Description Level Connected	User terminal	Remarks
		to the terminal		
1	GND	Ground		
2	+12V	+12V DC	9-15V DC	Standard: 12V

Remarks: To avoid to connect the interface reverse and can not communicate, please check and assure the voltage of 3 and 4 pin is existing by using multimeter. If there is one pin that has the voltage, another has not voltage, which means the interface is connected reverse, please change the connection wires between pin 3 and 4.

2) Power supply

JZX878 power supply is 9-15V DC, Representative value is +12V DC, the current greater than 3A.

It can also share power supply with other equipment; however, the high quality power supply with desirable ripple factor should be selected.

In addition, the reliable grounding must be used if there is other device in the system equipment. In case



of failure to connect with the earth, it can form its own grounding, but it must be absolutely separated from the municipal electric supply.

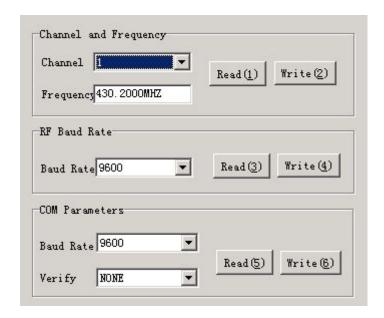
JZX878 parameters setting

JZX878 have one interface of TTL, RS232, RS485, You must specify the interface when you order. **JZX878 main parameters:** COM baud rate and verify, RF baud rate, Channel and frequency.

You can change these parameters by our RF Module software. When RF baud rate is faster than COM baud rate, One frame Can transmit limitless data. When RF baud rate is not faster than COM baud rate, One frame Can transmit 255 bytes. You can set the rate according your request.

Two JZX878 communications must have conditions as follows:

- 1. Their channels (i.e. Frequency) is same.
- 2. Their RF rates is same.
- 3. RF Module Com baud rate and verify is agree with its equipment or PC that it connects with.



1) Parameters default value:

Channel: 1

Interface speed rate: 9600BPS

Interface verify: None Speed rate in air: 9600BPS



2) Channel and frequency list

Channel	Frequency	Channel	Frequency
1	430.2000MHZ	9	458.5250MHZ
2	431.4288MHZ	10	459.1250MHZ
3	431.7360MHZ	11	459.5250MHZ
4	430.5072MHZ	12	460.1250MHZ
5	434.6940MHZ	13	460.5250MHZ
6	434.2332MHZ	14	461.1250MHZ
7	433.1580MHZ	15	461.5250MHZ
8	433.9260MHZ	16	462.1250MHZ

Technical specification of JZX878

Modulation mode: GFSK

Working frequency: 430-470MHZ Transmission power: 5W/10W Receiving sensitivity: -123dBm

Transmitting current: <1.5A Receiving current: <45mA

Channel speed rate: 1200/2400/4800/9600/19200/38400Bit/s, User can choose one

Interface speed rate: 1200/2400/4800/9600/19200/38400Bit/s , User can choose one

Change time for receiving and sending: <10ms

Interface data format: 8E1/8N1/8O1

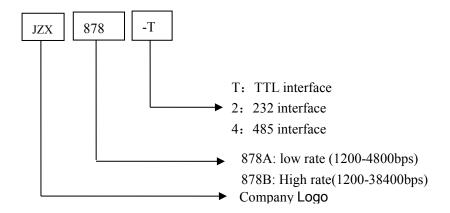
Power supply: 9-15V DC

Working temperature: $-20^{\circ}\text{C} \sim 65^{\circ}\text{C}$

Working humidity: 10%~90% relative humidity without condensation Dimension: 109mm×79mm×30mm (not include antenna and Data interface) Attachable Communication with Model: JZX871/JZX872/JZX873/JZX878



Model and name



Trouble and solve ways

NO.	Trouble	Trouble causes and solve ways	
1	No shine of Indicator light	 a. Power Line(+12V) badness touch . b. Power(+12V) is bad. c. Power line(+12V) meet in reverse, or diode of polarity protect is bad. 	
2	No transmit or No receive	a. Radio is badness touch with PC/terminal.b. Radio with TTL/RS232/RS485 not match terminal.c. RX frequency and TX frequency is not same.	
3	Bit error rate High	a antenna not match, or touch bad;b RF baud rate is not right.c Power supply ripple is too great.	
4	Indicator light twinkling	a Electromagnetism disturb in circumstance.b Same frequency disturb in the circumstance.	

Note: All of the rights of final interpretation and modification by our company